Causal Policy Gradient for Whole-Body Mobile Manipulation

Jiaheng Hu¹, Peter Stone^{1,2}, Roberto Martín-Martín¹ ¹The University of Texas at Austin ²SonyAI {jhu, pstone, robertomm}@cs.utexas.edu

Abstract—Developing the next generation of household robot helpers requires combining locomotion and interaction capabilities, which is generally referred to as mobile manipulation (MoMa). MoMa tasks are difficult due to the large action space of the robot and the common multi-objective nature of the task, e.g., efficiently reaching a goal while avoiding obstacles. Current approaches often segregate tasks into navigation without manipulation and stationary manipulation without locomotion by manually matching parts of the action space to MoMa subobjectives (e.g. base actions for locomotion objectives and arm actions for manipulation). This solution prevents simultaneous combinations of locomotion and interaction degrees of freedom and requires human domain knowledge for both partitioning the action space and matching the action parts to the subobjectives. In this paper, we introduce Causal MoMa, a new framework to train policies for typical MoMa tasks that makes use of the most favorable subspace of the robot's action space to address each sub-objective. Causal MoMa automatically discovers the causal dependencies between actions and terms of the reward function and exploits these dependencies in a causal policy learning procedure that reduces gradient variance compared to previous state-of-the-art policy gradient algorithms, improving convergence and results. We evaluate the performance of Causal MoMa on three types of simulated robots across different MoMa tasks and demonstrate success in transferring the policies trained in simulation directly to a real robot, where our agent is able to follow moving goals and react to dynamic obstacles while simultaneously and synergistically controlling the whole-body: base, arm, and head. More information at https://sites.google.com/view/causal-moma

I. INTRODUCTION

Mobile Manipulation (MoMa) requires combining locomotion and interaction capabilities for tasks that integrate elements from navigation and manipulation [42, 23]. In sensorimotor control for navigation and for stationary manipulation, many of the most recent successes have come from posing the tasks as reinforcement learning (RL) problems [46] and training a policy that maximizes the expected return defined by a reward function for the task, e.g., for stationary manipulation of rigid [19, 32, 34, 9, 27] and flexible objects [10, 61, 3, 25], and navigation based on visual data [63, 62, 47, 18, 54, 31]. In robotic tasks, the reward function often takes on a composite form, where the eventual reward is a linear sum of a set of reward terms corresponding to a set of sub-objectives for the robot, e.g., navigating to a location (navigation subobjective 1) without colliding with the environment (navigation sub-objective 2), or reaching a location with the endeffector (manipulation sub-objective 1) while maintaining it at a specific orientation (manipulation sub-objective 2). While

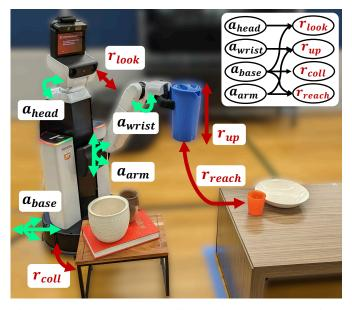


Fig. 1: Robot executing a mobile manipulation task: placing a jug on a table. The task is naturally defined by multiple objectives corresponding to a factored reward function with multiple components (red): reaching the placing location, keeping the orientation upright, looking at the goal, and avoiding collisions with the base. Only some subsets of the degrees of freedom of the robot (green) are necessary to fulfill each objective. This corresponds to causal dependencies between some action space dimensions and reward terms (top-right). *Causal MoMa* infers these underlying causal relationships and exploits them in a causal policy gradient approach that enables learning policies for complex mobile manipulation tasks.

the composite reward can be a challenge for modern RL algorithms in stationary manipulation and navigation, it becomes insurmountable for RL in MoMa, where many of these subobjectives are combined and must be optimized with a large action space resulting from the integration of locomotion and manipulation degrees of freedom (see Fig. 1).

Our main insight is that the sensorimotor control learning in MoMa can be simplified and made tractable by finding and exploiting the existing strong correlation between parts of the controllable embodiment (i.e., dimensions of the action space) to each of the sub-objectives, i.e., elements of the reward signal. For example, collisions of the robot base with the environment are the result of wrong locomotion actions, independent of the arm movement, while the reason for a robot to collide with itself is usually the wrong use of arm commands, independent of the base actions. These strong causal dependencies need to be exploited to factorize and simplify MoMa reinforcement learning problems.

In other domains, a priori known causal dependencies have been used to factorize and simplify RL problems via factored policy gradient [43] or action-dependent factored baselines [57]. The factorization reduces the variance on the common score-based gradient estimator used in RL that scales quadratically with the dimensionality of the action space. But the factorization in prior work is the result of the researchers' manual hardcoding of task-domain knowledge, which limits the generalization and applicability of these methods. In this work, we present Causal MoMa, a two-step procedure to solve MoMa tasks with RL without a priori domain knowledge factorization: first, Causal MoMa infers autonomously the causal dependencies existing between reward terms and action dimensions through a *causal discovery* [48] procedure. Then, Causal MoMa leverages the discovered causal relationship within a policy learning solution based on *causal policy* gradients that computes the advantage for each action based only on causally related reward terms. Causal MoMa's twostep procedure reduces the variance of policy gradient for MoMa tasks, achieving better performance compared to a set of baselines that include non-factored policy gradient and sampling-based motion planning. We evaluate the performance of our approach on two mobile manipulation domains with discrete and continuous action spaces, and with experiments on a real-world mobile manipulator, a Toyota HSR, and observe a significant improvement over the baselines.

In summary, in Causal MoMa our contributions include:

- Causal MoMa's first step, a novel method to automatically discover the direct causal dependencies between controllable degrees of freedom of an agent (dimensions of the action space) and objectives (reward terms) in mobile manipulation tasks with composite reward,
- Causal MoMa's second step, the integration of the discovered causal dependencies into a policy learning implementation with causal policy gradients that reduces gradient variance and achieves superior performance compared to a state-of-the-art reinforcement learning algorithm (PPO) on mobile manipulation tasks,
- A demonstration of zero-shot transfer of the policies learned with Causal MoMa from simulation onto a real-world mobile manipulator, and an empirical evaluation of the superior performance of our approach compared to a strong sampling-based planner (CBiRRT2) in the real world.

II. RELATED WORK

The prior research most relevant to ours comes from three general areas. First, since our target application is whole-body motion generation and control for MoMa, we summarize work in that area. Second, there is significant relevant past work on learning for mobile manipulators. Third, since the key motivation for factoring the action space is to reduce variance in the gradient estimation to improve RL policy learning, we review prior methods to reduce policy gradient variance.

Generation of Whole-Body Motion for Mobile Manipulators: Traditionally, the problem of coordinating locomotion and interaction in mobile manipulation has been explored through (whole-body) motion planning and control. When applying motion planning to MoMa problems [44, 6, 4, 56, 16], uncertainty and inaccuracy in localization frequently impede the accurate execution of planned whole-body trajectories. In contrast, navigation and stationary manipulation are less sensitive to these inaccuracies due to the lower accuracy requirements of the former and the lack of base motion of the latter. As a result, researchers often factorize MoMa problems into sequences of navigation and stationary manipulation problems [45, 58, 20, 15], losing the capabilities of synergistically combining all degrees of freedom. Moreover, in order to use motion planning, the robot is typically assumed to have access to some form of geometric models for planning and localization during execution, and the environment is assumed static, a strong assumption in unstructured environments. When the robot task contains multiple sub-objectives, creating a wholebody motion planner is even harder, as it requires solving complex multi-objective optimization problems [13, 35, 50]. On the side of control, existing methods [41, 60, 42, 40, 7, 28, 30, 11, 29] resort to sophisticated prioritized solutions that require tuning to create controllers per objective and a prior decision by the developer on task priorities and necessary action dimensions for each task. These solutions cannot be guided by large dimensional sensor signals such as images or LiDAR scans. In comparison, Causal MoMa learns a closeloop policy that simultaneously optimizes for multiple subobjectives, is only based on onboard sensors, and does not require prior domain knowledge nor manual fine-tuning.

Learning for Mobile Manipulation: Recently, reinforcement learning has shown to be a solution to overcome the aforementioned limitations of planning and control: it controls the robot based on onboard sensing, and the resulting controller policy is obtained autonomously from interactions with the environment instead of manually engineered. When applied to MoMa, previous works on reinforcement learning follow broadly two main strategies. The first group of methods uses a hierarchical controlling scheme with low-level policies that actuate predefined sections of the action space separately [20, 58, 1, 14]. This approach allows the low-level policy to consider only a portion of the state and action space, enabling the system to train efficiently. However, by doing so, the robot forfeits the ability for whole-body motion. Our goal is to develop policies that can leverage the full potential of the whole body for MoMa tasks.

A second group of methods directly uses reinforcement learning over the entire action space to learn a policy. This enables the robot to utilize simultaneously all of its actuation capabilities but, when applied directly, is limited in the complexity of tasks and environments it can handle [52], with performance quickly deteriorating as tasks get more complex [17].

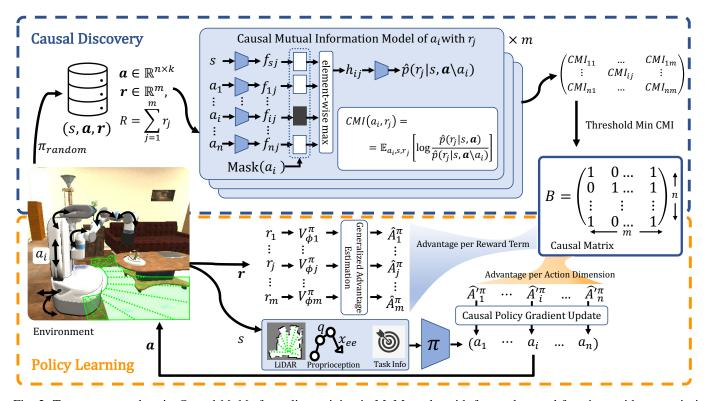


Fig. 2: Two-step procedure in *Causal MoMa* for policy training in MoMa tasks with factored reward functions without a priori known action-space factorization. *Top:* Causal MoMa infers the causal dependencies existing between reward terms and action dimensions through a causal discovery procedure on randomly collected data: estimating and thresholding the conditional-mutual information (CMI) between action dimensions and reward factors to infer the Causal Matrix, *B. Bottom*: Causal MoMa trains a policy that generates whole-body action commands based on onboard sensor signals and task information. For that, Causal MoMa exploits the discovered Causal Matrix through causal policy gradient: advantages per reward term are aggregated into advantages for the causally related action dimension and used to update the policy, greatly reducing policy gradient variance.

More complex MoMa tasks can be tackled by Honerkamp et al. [12], who learn base trajectories to adapt to given MoMa trajectories. However, they do not solve the original MoMa problem, only the base motion, and require a pre-computed obstacle map and a pre-defined trajectory cost function. Fu et al. [8] address full MoMa tasks by factorizing the action space into base and arm (as the hierarchical approaches) and assigning them manually to different sub-tasks. They compute separate RL advantages per body part and train a unified policy by mixing them. Causal MoMa goes beyond theirs as it can mix advantages from an arbitrary number of action dimensions and reward terms, and does not need any manual assignation: Causal MoMa discovers automatically the relation between action and reward.

Variance Reduction in Reinforcement Learning: A fundamental problem in policy-based reinforcement learning is the large policy gradient variance, which leads to instabilities and failures in the training process [46]. An effective method to reduce the variance without incurring bias is to use a baseline, typically in the form of a state-dependant value function [55, 38]. Wu et al. [57] studied using action-statedependent baselines instead of state-dependent baselines to exploit the factorisability of the policy and further reduce variance. However, calculating an action-state-dependent baseline introduces additional computational overhead, e.g., additional neural network forward passes, which can quickly become a computational bottleneck. Furthermore, a closer examination by Tucker et al. [49] showed empirically on multiple domains that learned state-action-dependent baselines do not reduce variance over state-dependent baselines.

For problems where there exist multiple objectives, Spooner et al. [43] showed that it is possible to derive a low variance state-dependent baseline by accounting for a known causal relationship between action dimensions and reward terms. Significantly, the factored policy gradient derived by Spooner et al. [43] can be computed efficiently with little computational overhead. Causal MoMa adapts Factored Policy Gradient to the MoMa domain but does not require any given causal graph between action dimensions and objectives; it discovers it autonomously.

III. CAUSAL MOMA

We model the mobile manipulation task as a discrete-time Markov Decision Process represented by the tuple (S, A, P, R, γ), where S is a state space, A is an action space, P is a Markovian transition model, and R is a reward function. We study it as a reinforcement learning problem: the goal of our robot is to optimize the total expected return, characterized by a reward function $R(s, \mathbf{a})^{-1}$. We assume that the robot's action is a *n*-dimensional vector $\mathbf{a} \in \mathcal{A}$ and that our reward function is factored, meaning that it is the linear sum of *m* reward terms, i.e., $R(s, \mathbf{a}) = \sum_{j=1}^{m} r_j(s, \mathbf{a})$.² Additionally, we define \mathbf{r} as a vector with all the reward terms, i.e., $\mathbf{r} = (r_1, \ldots, r_m)$. We note that the problem described above is a common setup for robotic tasks addressed with reinforcement learning, especially in mobile manipulation tasks where multiple objectives for navigation and manipulation represented by reward terms are combined.

Our main insight is to assume that, in MoMa tasks, only some dimensions of the action space are causally related to each term of the reward, i.e., for each $j \in \{1 \dots m\}$, $a_i \rightarrow r_j$ only for some $i \in \{1 \dots n\}$. By exploiting the intrinsic actionreward structure of MoMa problems, we can decompose the policy learning problem over the entire action space into a set of learning problems on subsets of the original action space, while still maintaining the ability to actuate all degrees of freedom simultaneously when necessary.

Causal MoMa uses a two-step procedure to 1) discover this causal structure and 2) exploit it to train policies for MoMa tasks with factored reward, as depicted in Fig. 2. The steps include 1) an action-reward causal discovery procedure that infers autonomously the causal correlations between action dimensions and objectives (reward terms) from exploratory behavior, and 2) the integration of the learned causal structure into a causal policy gradient implementation obtained by modifying the proximal-policy optimization (PPO [39]) algorithm. In the following paragraphs, we explain both steps in detail.

A. Action-Reward Causal Discovery

The first step of Causal MoMa aims at inferring the causal relationship between action dimensions and reward terms, which can later be used to reduce policy gradient variance. We represent this relationship as a binary bi-adjacency $n \times m$ dimensional causal matrix B that defines a bipartite causal graph (see Fig. 2, top). B encodes the causal relation between action dimensions and reward terms, where $a_i \rightarrow r_i$ corresponds to $B_{ij} = 1$, and $a_i \not\rightarrow r_j$ to $B_{ij} = 0$. During the causal discovery phase of our method, we infer the causal matrix B from an exploratory dataset of robot actions collected via random interactions with the environment. Each data point in the exploratory dataset consists of a tuple $(s, \mathbf{a}, \mathbf{r})$, corresponding to the state, action, and vector of per-channel rewards at each timestep. Our goal is to determine whether a causal edge $a_i \rightarrow r_j$ exists from each action dimension to each reward channel. We present a method for determining the existence of such causal relationships, based on the following assumptions:

- *A1: Causal Markov Condition* [37]. Each variable in a causal graph, when conditioned on all its direct causes, is independent of all variables which are not effects or direct causes of it.
- *A2: Faithfulness in action-reward correspondence* [37]. There are no conditional independence relations other than the ones entailed by the Markov property.
- A3: Uncorrelated action dimensions during exploration. The exploratory data used for causal discovery has no correlation across action dimensions, i.e., for each pair of action dimensions, i and j, at each timestep t, $p(a_i^t|a_j^t) = p(a_i^t)$.
- A4: Action-reward causality inferable in short-horizon transitions. The causal dependencies between action dimensions and reward terms can be observed in one or few timesteps, i.e., for every action-reward pair where a causal relation exists, the action will affect the reward within k timesteps, where k is a hyperparameter.

Both A1 and A2 are commonly made for causal inference. We ensure A3 holds in our solution by collecting training data using a random policy. A4 typically holds for dense and semidense rewards (e.g. collision penalty) or reward terms that consist of potential / shaping components (e.g. goal position reaching), but may not hold in sparse reward settings. In this work, we use reward terms adapted from prior MoMa works [21, 58, 20], for which this assumption holds true. We provide additional empirical analyses of Causal MoMa in sparse reward settings in Appendix F. Notice that A4 does not impose that a longer time-horizon causal relation does not exist, as long as short time-horizon relation is also present.

Theorem 3.1: Let $\{s, \mathbf{a} \setminus a_i\}$ denote the conditioning set $\{s, a_1, a_2, \ldots, a_{i-1}, a_{i+1}, \ldots, a_n\}$. Let $\mathbf{a}^{t:t+k}$ denote a $n \times k$ dimensional matrix representing k-step actions from timestep t to timestep t + k - 1. Let $\mathbf{r}^{\sum t:t+k}$ denote a m dimensional vector which is the vector sum of k-step rewards from timestep t to timestep t + k - 1. Assuming A1-A4, we have $\forall i, j : a_i \rightarrow r_j$ if and only if $a_i^{t:t+k} \not \perp r_j^{\sum t:t+k} |\{s^t, \mathbf{a}^{t:t+k} \setminus a_i^{t:t+k}\}$ for some timestep t.

We provide the proof for this Theorem in Appendix A. An intuitive way of understanding Theorem 3.1 is that an action dimension a_i is causally related to a reward term r_j if and only if we find correlation between them within some k-step interval conditioning on all other action dimensions and the starting state of that interval. Also notice that when k is set to 1, the correlation will be reduced to between two scalars, a_i^t and r_j^t . In the following paragraphs, we remove the timestep for simplicity and refer to $\mathbf{a}^{t:t+k}$ as \mathbf{a} , $\mathbf{r}^{\sum t:t+k}$ as \mathbf{r} , and s^t as s.

Based on Theorem 3.1, the causal relationship between action dimensions and reward terms can be inferred through conditional independence tests, which can be made by measuring the Conditional Mutual Information (CMI) between pairs

¹For clarity of presentation, we indicate a full action vector with a bold \mathbf{a} and a one-dimensional element with a non-bold *a*

²One setting in which factored reward functions arise is when using reward shaping [26] to densify an otherwise sparse-reward function; another common setting is when there are multiple objectives to accomplish.

of action space dimensions and reward terms, (i, j), as follows:

$$CMI(a_i, r_j) = \mathbb{E}_{a_i, s, r_j} \left[log \frac{p(a_i, r_j | \{s, \mathbf{a} \setminus a_i\})}{p(a_i | \{s, \mathbf{a} \setminus a_i\}) p(r_j | \{s, \mathbf{a} \setminus a_i\})} \right]$$
$$= \mathbb{E}_{a_i, s, r_j} \left[log \frac{p(r_j | \{s, \mathbf{a}\})}{p(r_j | \{s, \mathbf{a} \setminus a_i\})} \right]$$
(1)

where the expectation is taken over the joint distribution of $\{a_i, s, r_j\}$. We consider that a causal edge $a_i \rightarrow r_j$ exists if CMI $(a_i, r_j) > \epsilon$, where ϵ is a mutual-information threshold.

We estimate the CMI between action dimensions and reward terms by training predictive models, $\hat{p}(r_j|\{s, \mathbf{a}\})$ and $\hat{p}(r_j|\{s, \mathbf{a} \setminus a_i\})$, for each i, j over the exploratory dataset. However, training a separate model for estimating each probability would require a total of $n \times m$ models, which is computationally infeasible. To efficiently estimate the CMI between actions and rewards, we adopt the model architecture and training procedure proposed by Wang et al. [53] originally used for learning causal dynamic models, in the form explained below. This model architecture reduces the total number of models needed to m, the number of reward terms.

Specifically, for each reward channel r_j , we train a model (Fig. 2, top) that predicts the value of that reward channel from a full or partial action vector and the state, $\hat{p}(r_i|\{s, \mathbf{a}\})$ and $\hat{p}(r_i|\{s, \mathbf{a} \setminus a_i\})$. The model consists of three steps: first, each of the action dimensions, $a_1, ..., a_n$, and the state s are individually mapped to feature vectors $f_{1,j}(a_1), ..., f_{n,j}(a_n), f_{s,j}(s)$ of equal length l (l = 128 in this work). Then, an overall feature h_i is obtained by taking the element-wise max of all features. A prediction network $g_i()$ maps h_i to the predicted reward channel. Using all values of the action vector as input, this procedure approximates the full conditional probability, $g_i(h_i) = \hat{p}(r_i | \{s, \mathbf{a}\})$. To estimate the conditional probability of the conditioning set for the action dimension a_i , we use a mask that sets the feature corresponding to a_i , $f_{i,i}(a_i)$, to $-\infty$ and repeat the reward inference obtaining $g_j(h_j) = \hat{p}(r_j | \{s, \mathbf{a} \setminus a_i\}$. This model is trained to maximize the following log-likelihood:

$$L = \sum_{j} [\log \hat{p}(r_j | s, \mathbf{a}) + \log \hat{p}(r_j | \{s, \mathbf{a} \setminus a_i\})]$$
(2)

where *i* is uniformly sampled from $\{1, ..., n\}$ for each *j*. Maximizing equation 2 corresponds to maximizing the accuracy of the two terms necessary for estimating $CMI(a_i, r_j)$, which promotes an accurate estimation of the causal graph. We split the exploration data into the training part for maximizing *L* and the validation part for evaluating CMI.

After training, we obtain the bi-adjacency causal matrix B by examining the CMI for each reward-action pair, (i, j), based on the model's predicted conditional probability for each reward term in the validation dataset. Notice that this causal inference step incurs both data and computational overhead; we consider this impact in our evaluation in Sec. IV.

B. Policy Learning

Once Causal MoMa has inferred the causal matrix B through causal discovery, it uses it to reduce the policy gradi-

ent variance and learn a MoMa policy with a modified policy gradient procedure (see Fig. 2, bottom). For this purpose, we redefine the policy gradient to be

$$\nabla_{\theta} J(\theta) = \nabla_{\theta} \log \pi_{\theta}(\mathbf{a}|s) \cdot B \cdot \hat{\mathbb{A}}^{\pi}(s, \mathbf{a})$$
(3)

where θ is the policy parameter, $\hat{\mathbb{A}}^{\pi}(s, \mathbf{a})$ is a *m*-dimensional vector representing the advantage function factored across the reward terms, $\hat{\mathbb{A}}^{\pi}(s, \mathbf{a}) = (\hat{\mathbb{A}}_{1}^{\pi}, \dots, \hat{\mathbb{A}}_{m}^{\pi})$, and $\nabla_{\theta} \log \pi_{\theta}(\mathbf{a}|s)$ is a $|\theta| \times n$ matrix with each column corresponding to the log gradient of a particular action dimension's probability.³

Theorem 3.2: If the causal matrix B is correct, then Equation 3 is an unbiased estimator of the true policy gradient.

We include proof of this Theorem in Appendix B. Theorem 3.2 entails that we can use the modified version of the policy gradient while keeping the original convergence guarantees. Moreover, Spooner et al. [43] demonstrated that the variance reduction of Equation 3 compared to the original policy gradient will be non-negative, and is often significant when the causal matrix B is sparse. An intuitive way of understanding the variance reduction here is to note that for each action dimension a_i , reward terms that a_i cannot affect will only contribute noise to its update. By multiplying the per-reward-advantage $\mathbb{A}^{\pi}(s, \mathbf{a})$ with the causal matrix B, we actively remove the irrelevant terms from the policy gradient estimator. Through this approach, Causal MoMa actively reduces gradient variance, stabilizing the training process while retaining the original theoretical guarantees, all without losing any of the capabilities of the agent to combine locomotion and arm(s) interactions when necessary.

While our framework can be applied to any policy gradient and actor-critic algorithms, in this work we focus on using Proximal Policy Optimization (PPO) [39] due to its simplicity and stability. Specifically, we modify the value network, V_{ϕ} , to be multi-dimensional such that $V^{\pi}_{\phi}(s) \in \mathbb{R}^m,$ one value for each of the m reward terms. During Causal MoMa policy training (Fig. 2, bottom), the agent takes actions $\mathbf{a} \sim \pi_{\theta}(\mathbf{a}|s)$ in the environment generating tuples $(s, \mathbf{a}, s', \mathbf{r})$, where $\mathbf{r} \in$ \mathbb{R}^m with r_i being each of the reward terms. The value network is then updated using the target $\mathbf{r} + \gamma V_{\phi}^{\pi}(s')$. Causal MoMa then calculates the per-reward-channel advantage $\hat{\mathbb{A}}^{\pi}(s, \mathbf{a})$ using Generalized Advantage Estimate [38], and obtain the per-action-dimension advantage with $\hat{\mathbb{A}'}^{\pi}(s, \mathbf{a}) = B \cdot \hat{\mathbb{A}}^{\pi}(s, \mathbf{a})$. Lastly, Causal MoMa updates its policy network $\pi_{\theta}(s)$ with causal policy gradient updates: updating each action dimension separately using the per-action-dimension advantage $\mathbb{A}'(s, \mathbf{a})$ with the PPO policy objective.

IV. EXPERIMENTAL EVALUATION

We evaluate Causal MoMa in three sets of MoMa environments: a simplistic simulated MoMa robot in Minigrid; realistic simulated MoMa robots in iGibson and Gazebo; and a physical MoMa robot in the real world. In the Minigrid simulator, the agent controls discrete actions, while in

³Notice that the $\nabla_{\theta} \log \pi_{\theta}(a|s)$ here is different from the canonical notation, which typically refers to a $|\theta|$ -dimensional vector representing the log gradient of the entire action vector's probability

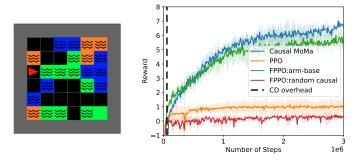


Fig. 3: Experimental evaluation of Causal MoMa on the Minigrid [5] domain: (*Left*) the agent controls an embodiment (red triangle) with discrete actions for navigation and manipulation with the goal of reaching a goal location (green tile). Blue tiles and green tiles require the agent to perform specific virtual manipulation actions. Orange tiles should be avoided by the agent. (*Right*) training curves for Causal MoMa and baselines, five seeds each, mean and std: Causal MoMa converges to the highest reward thanks to the discovery and exploitation of the causal dependencies between actions and reward terms.

Gibson, Gazebo, and the real world, the action spaces are continuous. We compare Causal MoMa in simulation against three baseline reinforcement learning algorithms: "vanilla" PPO (not factored) and Factored PPO (FPPO) either with a randomly generated causal dependency or with a hardcoded arm-base separation and association to the reward terms based on domain knowledge (similar to the method by Fu et al. [8]). Additionally, in the Gazebo simulator, we compare against SLQ-MPC [29], a reactive whole-body controller. In the real world, we compare against CBiRRT2 [59], a modified version of the rapidly exploring random trees (RRT) sampling-based motion planner for whole-body motion planning combined with a trajectory executor. We compare against two baselines with CBiRRT2: an open-loop version (plan once and execute) and a replanning version that re-evaluates the path every 3 s. Both baselines have privileged access to the layout of the environment at the beginning of the episodes.

In our experiments, we aim at answering the following questions: Q1: Does the discovered causal matrix match the ground truth when the ground truth is available? (Sec. IV-A) Q2: Does Causal MoMa improve performance compared to baseline RL algorithms that do not make use of (or make use of the wrong) the causal structure between actions and rewards? (Sec. IV-A, Sec. IV-B) Q3: Is Causal MoMa general enough to apply to different types of robots? (Sec. IV-B) Q4: Can the learned policy generalize to unseen environments and to a real robot? (Sec. IV-C) Q5: How do the policies trained with Causal MoMa compare against sampling-based planners and reactive controllers? (Sec. IV-B, Sec. IV-C)

In the following, we first introduce and analyze both sets of experiments in simulation, followed by a description and analysis of the experiments on the real-world mobile manipulator. Hyperparameters and network architectures can be found in Appendix C, D, and E.

A. Evaluation in the Minigrid Simulator

Our first set of experiments is performed in the Minigrid [5] environment (Fig. 3, left). We build upon the *Lava Gap* task in the original Minigrid, where a simulated agent (red triangle) has to navigate to a specified goal (green tile) while avoiding lava (orange tiles). We modify the original task by expanding the action space to 4 dimensions, with the first two action dimensions $a_{up/down}$, $a_{left/right}$ corresponding to navigation actions, and the other two action dimensions a_{arm1} , a_{arm2} corresponding to virtual arm manipulation actions. Each of the action dimensions has three possible discrete values. We also modify the scene so that virtual arm actions are necessary at different tiles (of different colors), creating a multi-objective MoMa task represented by a complex composite reward with five reward terms:

$$R_{\rm minigrid} = R_{\rm up/down} + R_{\rm left/right} + R_{\rm org} + R_{\rm green} + R_{\rm blue}$$
(4)

 $R_{up/down}$ and $R_{left/right}$ are decomposed navigation rewards that encourage the agent to move towards the goal from any tile. R_{org} requires the agent to avoid stepping into the orange tiles (penalty). R_{green} and R_{blue} are virtual manipulation rewards that require the agent to perform a specific action using a_{arm1} and a_{arm2} when in blue and green tiles with waves, respectively. A complete description of the mathematical definition of the reward terms can be found in Appendix C. The observations of the agent are 6×6 images corresponding to the state of the environment with the location of the agent. Our modified Minigrid domain is defined to represent MoMa tasks with a causal relation between action dimensions and reward terms that can be easily determined by a human so that we can evaluate the performance of Causal MoMa's causal discovery step (Q1).

Results in Minigrid: The ground truth causal matrix and the learned one discovered by Causal MoMa, B_{Minigrid} , can be found in Appendix C. We observe that the learned causal matrix matches exactly the ground truth, indicating the effectiveness of Causal MoMa's causal discovery step (*Q1*).

Fig. 3, right, depicts the evolution of the reward during training for Causal MoMa and baselines. Perhaps surprisingly, vanilla PPO fails in this seemingly simple domain, and converges to a local optimum of completely avoiding the colored tiles. This is because the agent is penalized by stepping onto the colored tiles when it does not execute the correct action in the virtual arm action dimension, and, at the early stages of training, most of the experiences lead to penalties. As a result, the vanilla PPO policy learns to avoid these tiles altogether, which prevents the agent from reaching the goal. By comparison, Causal MoMa avoids this local optimum by utilizing the discovered causal matrix to focus each action dimension on the reward terms that are causally related, and converges to a total return that significantly outperforms vanilla PPO (Q2). Interestingly, in the Minigrid domain, FPPO using a hardcoded arm-base separation and manual reward association is able to

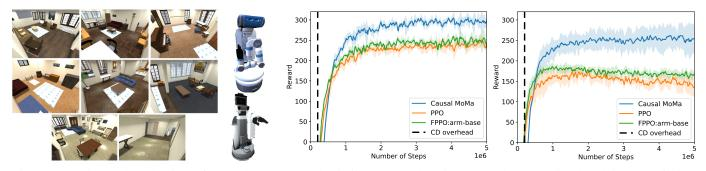


Fig. 4: Experimental evaluation of Causal MoMa on the iGibson [21] domain: (*Left*) the agent is placed in one of eight possible household scenes and controls one of two realistically simulated mobile manipulation embodiments, a Fetch or an HSR robot, with continuous action dimensions and different dexterity (7 vs. 5 degrees of freedom in the arm, non-holonomic vs. holonomic base) for a virtual *place glass* task: reaching a desired location with the hand while keeping a fixed hand orientation and avoiding collisions. Obstacles and robot initial locations are randomized per episode. (*Middle and Right*) training curves for Causal MoMa and baselines for Fetch (*middle*) and HSR (*right*) embodiments, five seeds each, mean and std. In this complex setup, Causal MoMa consistently outperforms the baselines and achieves a higher return thanks to a reduced gradient variance with the causal policy gradient.



Fig. 5: Evaluation environment for Causal MoMa in the real-world. Left: The robot is placed in a mock apartment never seen during training and the best Causal MoMa trained policy is transferred zero-shot. Right: the robot is tasked with reaching different locations with the end-effector (crosses) from varying starting points (circles) while keeping a desired orientation, avoiding collisions, and keeping the goal in sight. We evaluate paths with three types of obstacles, no obstacles (red), static obstacles (green), and dynamic obstacles (blue) in the direct path to the goal, frequent in household environments. Each setup repeats for two types of goals, static and dynamic. First cross: robot's initial end-effector goal (and final for static goals); Second cross: robot's final end-effector goal, when the goal is dynamic. The policy trained with Causal MoMa achieves higher performance than a planning-based solution (with and without replanning) with privileged information about the layout of the scene.

generate results that are almost as good as Causal MoMa. This hardcoded causal dependency is included in Appendix C. Note that both arm dimensions are associated with both armrelated reward terms, an over-specification over the ground truth causal dependency. These results indicate that, in simple domains, exploiting a slightly inaccurate causal dependency for causal policy gradient may still provide benefits over no-factorization, a possible reason for the common use of base/arm factorization in prior work. However, FPPO with a randomly generated causal dependency fails completely to train, achieving worse performance than non-factored PPO: a completely wrong factorization is catastrophic for the training process.

B. Evaluation in Realistic Robot Simulators

Our second set of experiments evaluates the performance of Causal MoMa in two realistic robot simulators: iGibson 2.0 [21] and Gazebo [36]. We carried out all the training in iGibson, a realistic simulation environment for mobile manipulators in household scenes (Fig. 4, left). In iGibson, we experimented with two types of mobile manipulators, a Fetch and an HSR robot, both with continuous action spaces and modeled based on real-world robot platforms. Fetch and HSR offer very different motion capabilities, which allows us to test whether our Causal MoMa is general enough to be applied on different robots: Fetch is composed of a non-omnidirectional base, a controllable pan-tilt head, and a 7-DoF robot arm controlled by moving the end-effector with Cartesian space commands. The HSR is composed of an *omnidirectional* base, a controllable pan-tilt head, and an arm with only 5-DoF controlled with joint space commands. The agent controls the base with linear and angular velocity, where for Fetch the linear velocity is a 1-D scalar, and for HSR is a 2D vector. We compare against baselines and perform ablation studies in iGibson. Finally, we tested zero-shot transferring the learned HSR policies in iGibson to the Gazebo simulator [36] in order to compare against SLQ-MPC [29], a reactive whole-body controller.

The agent in the realistic simulator must achieve a MoMa task with multiple sub-objectives that are ubiquitous in household tasks: reaching a location with the end-effector and closing the hand, without collisions with the environment or self-collisions, while keeping the goal in the camera view and the hand in a predefined orientation and height. This

TABLE I: Real robot experiments on a set of tasks. Each entry in the table represents the success rate, averaged over nine runs (over three distinct layouts, three trials each). A run is considered successful if the robot can get to within d distance of the target without collisions. Our method is able to zero-shot transfer to the real world and achieve better performance compared to a whole-body motion planner on five out of the six scenarios tested.

Goal	Obstacles	Causal MoMa (ours)		CBiRR	[2 [59]	CBiRRT2-replan [59]	
		d=0.15 m	d=0.3 m	d=0.15 m	d=0.3 m	d=0.15 m	d=0.3 m
Static Goal	No Obstacle	9/9	9/9	6/9	8/9	8/9	9/9
	Static Obstacles	7/9	7/9	5/9	8/9	8/9	8/9
	Dynamic Obstacles	8/9	9/9	0/9	2/9	1/9	4/9
Dynamic Goal	No Obstacle	9/9	9/9	1/9	3/9	4/9	8/9
	Static Obstacles	9/9	9/9	0/9	1/9	2/9	6/9
	Dynamic Obstacles	8/9	9/9	0/9	0/9	0/9	2/9

corresponds to a composite reward with eight reward terms:

$$R_{\text{iGibson}} = R_{\text{reach}} + R_{\text{eef ori}} + R_{\text{eef height}} + R_{\text{base col}} + R_{\text{arm col}} + R_{\text{self col}} + R_{\text{head ori}} + R_{\text{gripper}}$$
(5)

 R_{reach} encourages the robot to reach a 3D goal with its end-effector (eef). It also contains a shaping component that rewards the robot every timestep if it gets closer to the goal. $R_{\text{eef ori}}$ encourages the robot to align its eef's orientation with a target orientation that is randomly sampled at the start of each episode. During deployment, the user can specify different target orientations for different purposes, e.g. holding a cup of water such that the water doesn't spill. Reef height specifies the desired eef height across the entire trajectory. Rbase col, Rarm col, and $R_{\text{self col}}$ are collision penalties for respective body parts of the robot. Notice that $R_{\text{base col}}$ and $R_{\text{arm col}}$ do not account for collisions between the base and the arm, which is managed by $R_{\text{self col}}$. $R_{\text{head ori}}$ encourages the head-mounted camera to look in the direction of the goal, which helps the robot in the real world to maintain a good estimation of the relative goal position. R_{gripper} encourages the robot to togele the gripper when it is close to the goal. The HSR and Fetch experiments share the same reward function. The observation space for the HSR consists of a 25-dimensional proprioceptive and task-related observation vector and a 270-dimensional LiDAR scan. The observation space for the Fetch consists of a 27dimensional proprioceptive and task-related observation vector and a 220-dimensional LiDAR scan. A complete description of the action and observation spaces and the mathematical definition of the reward terms can be found in Appendix D.

Results in iGibson: In iGibson, we obtain the main training results –causal matrices, reward curves, success rates– of Causal MoMa, RL baselines, and ablations. The learned causal matrix for Fetch and HSR, B_{Fetch} and B_{HSR} , can be found in Appendix D. Notice that B_{HSR} is sparser than B_{Fetch} , suggesting that smaller subsets of the available action space dimensions are causally related to each reward term for HSR than Fetch. We hypothesize that this caused a larger improvement in the causal policy gradient in HSR than in Fetch and led to the larger differences in Causal MoMa over the baselines observable in Fig. 4 (Q3).

Fig. 4, depicts the evolution of the reward during training for Causal MoMa and baselines for the iGibson experiment with Fetch (middle) and HSR (right). For both robot embodiments, Causal MoMa achieves superior performance compared to both vanilla PPO and FPPO with arm-base separation, despite the initial computational overhead of performing causal inference (CD overhead - represented by the dotted line in the plots). The arm-base separation underperforms Causal MoMa, suggesting that, for real-world problems with multiple objectives and high dimensional action spaces, more finegrained causal relationships between action and reward terms are needed to fully take advantage of the factored nature of the problem (Q2). Additionally, we examine the success rate of the different learning algorithms at the end of training in iGibson. A run is considered successful if the robot is able to reach within $d = 0.15 \,\mathrm{m}$ of the goal with its endeffector without collision. For each method on each robot type, we run 1000 trials with randomly generated start and goal positions. In these conditions, Causal MoMa achieves 93.6% and 92.1% success on HSR and Fetch, significantly over Vanilla PPO (74.3% HSR, 79.0% Fetch) and FPPO with arm-base factorization (76.1% HSR, 78.7% Fetch).

Results in Gazebo: In Gazebo, we compare the policy trained with Causal MoMa and the baselines against SLQ-MPC, a state-of-the-art model predictive control (MPC) strategy for reactive whole-body mobile manipulation. We use Gazebo as it is the platform where the implementation of SLQ-MPC is available; to that end, we zero-shot transfer our policies learned in iGibson into the Gazebo simulator (sim2sim) and evaluate them on four distinct scenarios based on the goal type (static/dynamic) and obstacle type (none/static/dynamic). When either the goal or the obstacle is dynamic, they move at 0.3 m/s along hand-crafted trajectories. We report the success rates for the learned policies and SLQ-MPC, as well as additional descriptions of the Gazebo environment, in Appendix G.

We observe that the SLQ-MPC reactive approach improves over the baselines for the scenes with static goal and no obstacles or static ones, but it still underperforms compared to Causal MoMa. The performance is significantly lower



Fig. 6: Temporal evolution of one of our experiments with Causal MoMa in the real world. The robot is tasked with reaching the object on the table marked with a tag while going around static and dynamic obstacles in the direct path, keeping the orientation of the end-effector upright, avoiding self-collisions, and keeping the target in view. The policy trained with Causal MoMa can robustly achieve the task in this unseen environment, controlling simultaneously the whole body. More examples in the video attachment.

than Causal MoMa in dynamic scenes because SLQ-MPC is unable to balance multiple objectives correctly and lacks an additional solution to map sensor signals to its internal model. These failures reveal a fundamental limitation of model-based reactive control and planning methods: they require some additional mechanism to map sensor data to their internal model (e.g., defining, detecting, tracking obstacles, or creating and maintaining a map with SLAM...), and struggle when such mechanisms are missing and the internal model becomes inaccurate. By contrast, Causal MoMa's policy does not require building and maintaining a geometric world model as it maps directly sensor signals to actions (*Q5*).

C. Evaluation on a Real-World Mobile Manipulator

In a final set of experiments, we evaluate the performance of our policies trained in simulation with Causal MoMa when transferred zero-shot to control a real robot, an HSR mobile manipulator, and compare against two baselines based on the sampling-based planner CBiRRT2 [59], with and without replanning. We use the published implementation of CBiRRT2 customized and tuned for the HSR robot. In the first CBiRRT2based baseline, an open-loop trajectory is computed at the beginning and is directly executed using a trajectory execution controller with spline interpolation and scheduled motion generation. The end of a CBiRRT trial is indicated by the robot terminating all the points in the trajectory and stopping. The second baseline (CBiRRT2-replan) replans for a new trajectory every 3s and executes with the trajectory controller. Both baselines have access to privileged information: a layout (obstacle map) of the environment; Causal MoMa solely relies on onboard sensors.

We set up our experiment in a household scene (see Fig. 5) that has never been seen by the agent during training. The robot is tasked with reaching a desired location with the endeffector while keeping the hand in a user-specified orientation and avoiding collisions with the environment and with itself. This MoMa task is one of the most general skills required for a mobile manipulator in household domains. Causal MoMa and baselines track the relative goal location through a QR marker recognized with the robot's onboard head camera [59]. Action and observation spaces are similar to the iGibson HSR setup.

We evaluate our method on six distinct scenarios based on the goal type (static/dynamic) and obstacle type (none/static/dynamic). Each scenario consists of three different initial and goal configurations, as depicted in Fig. 5, right. When either the obstacle or the goal is dynamic, it moves at about 0.3 m/s along the trajectory indicated in Fig. 5, right. We repeat each configuration three times to account for episodic randomness. Similar to Sec. IV-B, we consider a run to be successful if the robot reaches within *d* meters of the goal with the end-effector without collision. We evaluate results for two different *d* values, corresponding to low precision and high precision conditions.

Results on the real mobile manipulator: The results of our evaluation in the real world are summarized in Table I. Each row in the table corresponds to a different scenario (goal and obstacle type), and each entry is averaged over nine runs across three different layouts. Our method is able to outperform the baselines on all but one scenario (static goal with static obstacles) and has a significant advantage over the baselines in all the dynamic cases, indicating the capacity of our policy trained with Causal MoMa to control the whole-body motion reactively (Q5). Notice that our training environment does not include any dynamic obstacles, which indicates the robustness of our method and its generalization ability (Q4).

A typical failure mode for CBiRRT2 in the dynamic scenario is to either collide with a moving obstacle or lose track of the goal location, even with re-planning. Even in the easiest case (static goal, no obstacle), the open-loop execution of the CBiRRT2 plan is not able to reach the goal position very accurately due to the mismatch between the motion model of the robot and the real motion (possibly because of wheel slip or inaccuracies of the model), causing the executed plans to deviate from the planned ones. These results confirm our conclusions in Sec. IV-B that model-based planning and reactive control methods struggle with dynamic problems when there is a lack of a perceptual system to update the internal model with observations. More advanced planning solutions integrating sensing [24, 22, 51, 2] may alleviate this issue but would still be affected by the multiple objectives in the MoMa tasks.

Significantly, the lower success rate of Causal MoMa under the static goal and static obstacles setting (second row) is caused by one particular set of initial and goal configurations, where the robot starts off in a local optimum blocked by a long obstacle, a sofa bed (green circle and cross at the center of Fig. 5, right). In these conditions, Causal MoMa is not able to reliably plan the long path required around the sofa based only on the partial observation from the LiDAR. By contrast, the CBiRRT2 planner with a privileged layout map can consider global information and plans a path around the obstacle, outperforming Causal MoMa in this setup. Notice that in addition to reaching the goal, Causal MoMa is also able to keep the robot's hand towards user-indicated orientations during the execution of the policy, as it was trained in simulation. We provide an analysis of the deviation of the orientation to the desired value over the course of an episode in Appendix H.

Finally, as a proof of concept, we demonstrate the potential of the skills learned with Causal MoMa with two semantically meaningful MoMa tasks in the real robot: carrying a cup of water (beads) without spilling it and pouring it into a bowl, and following a person, while avoiding emerging obstacles. We demonstrate these behaviors in the supplementary video.

V. LIMITATIONS AND CONCLUSION

We introduced Causal MoMa, a two-step procedure to train policies for Mobile Manipulation problems exploiting the causal dependencies between action space dimensions and reward terms. Causal MoMa infers autonomously the underlying causal dependencies, removing the need for manually defining them, and exploits them in a causal policy gradient approach that leads to improved training performance through a reduction of the gradient variance. We demonstrated the benefits of training with Causal MoMa for several tasks in simulation and the successful zero-shot transfer to an unseen real-world environment, where we control the whole body of a mobile manipulator around static and dynamic obstacles.

However, Causal MoMa is not without limitations. The most severe derive from possible violations of the assumptions in Sec. III. In particular, as indicated in assumption A4, Causal MoMa cannot deal with very long causal dependencies between actions and rewards, e.g., in long-horizon tasks with sparse rewards. We hypothesize that a hierarchical causal discovery procedure at different horizon lengths would overcome this problem. In addition, the policy generated with Causal MoMa performs visuo-motor whole-body MoMa control and, as such, it may fail to plan long trajectories that avoid local minima. However, this problem was not deemed severe in our experiments. Finally, our current policy does not consume images directly but transforms them into an end-effector goal position first; this is not a limitation of Causal MoMa but rather a way to accelerate the training procedure. We are extending Causal MoMa to include RGB observations. Even with these limitations, we hope Causal MoMa simplifies the use of mobile manipulators in households and other environments.

ACKNOWLEDGMENTS

We thank the anonymous reviewers for their helpful comments on improving the paper. We thank members of RobIn and LARG for their valuable feedback on the idea formulation and manuscript. In particular, we thank Zizhao Wang for discussions on causal discovery, and Yuqian Jiang for discussions on real robot setup. A portion of this work has taken place in the Learning Agents Research Group (LARG) at UT Austin. LARG research is supported in part by NSF (CPS-1739964, IIS-1724157, FAIN-2019844), ONR (N00014-18-2243), ARO (W911NF-19-2-0333), DARPA, Bosch, and UT Austin's Good Systems grand challenge. Peter Stone serves as the Executive Director of Sony AI America and receives financial compensation for this work. The terms of this arrangement have been reviewed and approved by the University of Texas at Austin in accordance with its policy on objectivity in research.

REFERENCES

- [1] Michael Ahn, Anthony Brohan, Noah Brown, Yevgen Chebotar, Omar Cortes, Byron David, Chelsea Finn, Keerthana Gopalakrishnan, Karol Hausman, Alex Herzog, et al. Do as i can, not as i say: Grounding language in robotic affordances. *Conference on Robot Learning*, 2022.
- [2] Georges S Aoude, Brandon D Luders, Joshua M Joseph, Nicholas Roy, and Jonathan P How. Probabilistically safe motion planning to avoid dynamic obstacles with uncertain motion patterns. *Autonomous Robots*, 35:51– 76, 2013.
- [3] Sarthak Bhagat, Hritwick Banerjee, Zion Tsz Ho Tse, and Hongliang Ren. Deep reinforcement learning for soft, flexible robots: Brief review with impending challenges. *Robotics*, 8(1):4, 2019.
- [4] Felix Burget, Armin Hornung, and Maren Bennewitz. Whole-body motion planning for manipulation of articulated objects. In 2013 IEEE International Conference on Robotics and Automation, pages 1656–1662. IEEE, 2013.
- [5] Maxime Chevalier-Boisvert, Lucas Willems, and Suman Pal. Minimalistic gridworld environment for gymnasium, 2018. URL https://github.com/Farama-Foundation/ Minigrid.
- [6] Hongkai Dai, Andrés Valenzuela, and Russ Tedrake. Whole-body motion planning with centroidal dynamics and full kinematics. In *IEEE-RAS International Conference on Humanoid Robots*, pages 295–302. IEEE, 2014.
- [7] Alexander Dietrich, Thomas Wimbock, Alin Albu-Schaffer, and Gerd Hirzinger. Reactive whole-body control: Dynamic mobile manipulation using a large number of actuated degrees of freedom. *IEEE Robotics* & Automation Magazine, 19(2):20–33, 2012.
- [8] Zipeng Fu, Xuxin Cheng, and Deepak Pathak. Deep whole-body control: Learning a unified policy for manipulation and locomotion. *CoRL*, 2022.
- [9] Shixiang Gu, Ethan Holly, Timothy Lillicrap, and Sergey Levine. Deep reinforcement learning for robotic manipulation with asynchronous off-policy updates. In 2017 IEEE international conference on robotics and automation (ICRA), pages 3389–3396. IEEE, 2017.
- [10] Abhishek Gupta, Clemens Eppner, Sergey Levine, and Pieter Abbeel. Learning dexterous manipulation for a soft robotic hand from human demonstrations. In 2016

IEEE/RSJ International Conference on Intelligent Robots and Systems (IROS), pages 3786–3793. IEEE, 2016.

- [11] Jesse Haviland, Niko Sünderhauf, and Peter Corke. A holistic approach to reactive mobile manipulation. *IEEE Robotics and Automation Letters*, 7(2):3122–3129, 2022.
- [12] Daniel Honerkamp, Tim Welschehold, and Abhinav Valada. n^2m^2 : Learning navigation for arbitrary mobile manipulation motions in unseen and dynamic environments. *arXiv preprint arXiv:2206.08737*, 2022.
- [13] Qiang Huang, Kazuo Tanie, and Shigeki Sugano. Coordinated motion planning for a mobile manipulator considering stability and manipulation. *The International Journal of Robotics Research*, 19(8):732–742, 2000.
- [14] Snehal Jauhri, Jan Peters, and Georgia Chalvatzaki. Robot learning of mobile manipulation with reachability behavior priors. *IEEE Robotics and Automation Letters*, 2022.
- [15] Leslie Pack Kaelbling and Tomás Lozano-Pérez. Integrated task and motion planning in belief space. *The International Journal of Robotics Research*, 32(9-10): 1194–1227, 2013.
- [16] Mrinal Kalakrishnan, Sachin Chitta, Evangelos Theodorou, Peter Pastor, and Stefan Schaal. Stomp: Stochastic trajectory optimization for motion planning. In 2011 IEEE international conference on robotics and automation, pages 4569–4574. IEEE, 2011.
- [17] Julien Kindle, Fadri Furrer, Tonci Novkovic, Jen Jen Chung, Roland Siegwart, and Juan Nieto. Whole-body control of a mobile manipulator using end-to-end reinforcement learning. arXiv preprint arXiv:2003.02637, 2020.
- [18] Jonáš Kulhánek, Erik Derner, Tim De Bruin, and Robert Babuška. Vision-based navigation using deep reinforcement learning. In 2019 european conference on mobile robots (ECMR), pages 1–8. IEEE, 2019.
- [19] Sergey Levine, Chelsea Finn, Trevor Darrell, and Pieter Abbeel. End-to-end training of deep visuomotor policies. *The Journal of Machine Learning Research*, 17(1):1334– 1373, 2016.
- [20] Chengshu Li, Fei Xia, Roberto Martín-Martín, and Silvio Savarese. Hrl4in: Hierarchical reinforcement learning for interactive navigation with mobile manipulators. In *CoRL*, pages 603–616. PMLR, 2020.
- [21] Chengshu Li, Fei Xia, Roberto Martín-Martín, Michael Lingelbach, Sanjana Srivastava, Bokui Shen, Kent Elliott Vainio, Cem Gokmen, Gokul Dharan, Tanish Jain, et al. igibson 2.0: Object-centric simulation for robot learning of everyday household tasks. In *Conference on Robot Learning*, pages 455–465. PMLR, 2022.
- [22] Matthew R Maly, Morteza Lahijanian, Lydia E Kavraki, Hadas Kress-Gazit, and Moshe Y Vardi. Iterative temporal motion planning for hybrid systems in partially unknown environments. In Proceedings of the 16th international conference on Hybrid systems: computation and control, pages 353–362, 2013.
- [23] Roberto Martín-Martín, Georgia Chalvatzaki, and Ken-

suke Harada. - mobile manipulation, Oct 2022. URL https://mobile-manipulation.net/.

- [24] Ellips Masehian and Yalda Katebi. Robot motion planning in dynamic environments with moving obstacles and target. *International Journal of Computer and Information Engineering*, 1(5):1249–1254, 2007.
- [25] Jan Matas, Stephen James, and Andrew J Davison. Sim-to-real reinforcement learning for deformable object manipulation. In *Conference on Robot Learning*, pages 734–743. PMLR, 2018.
- [26] Andrew Y Ng, Daishi Harada, and Stuart Russell. Policy invariance under reward transformations: Theory and application to reward shaping. In *Icml*, volume 99, pages 278–287. Citeseer, 1999.
- [27] Hai Nguyen and Hung La. Review of deep reinforcement learning for robot manipulation. In 2019 Third IEEE International Conference on Robotic Computing (IRC), pages 590–595. IEEE, 2019.
- [28] Francesco Nori, Silvio Traversaro, Jorhabib Eljaik, Francesco Romano, Andrea Del Prete, and Daniele Pucci. icub whole-body control through force regulation on rigid non-coplanar contacts. *Frontiers in Robotics and AI*, 2:6, 2015.
- [29] Johannes Pankert and Marco Hutter. Perceptive model predictive control for continuous mobile manipulation. *IEEE RAL*, 5(4):6177–6184, 2020.
- [30] Evangelos Papadopoulos and John Poulakakis. Planning and model-based control for mobile manipulators. In Proceedings. 2000 IEEE/RSJ International Conference on Intelligent Robots and Systems (IROS 2000)(Cat. No. 00CH37113), volume 3, pages 1810–1815. IEEE, 2000.
- [31] Claudia Pérez-D'Arpino, Can Liu, Patrick Goebel, Roberto Martín-Martín, and Silvio Savarese. Robot navigation in constrained pedestrian environments using reinforcement learning. In 2021 IEEE International Conference on Robotics and Automation (ICRA), pages 1140–1146. IEEE, 2021.
- [32] Ivaylo Popov, Nicolas Heess, Timothy Lillicrap, Roland Hafner, Gabriel Barth-Maron, Matej Vecerik, Thomas Lampe, Yuval Tassa, Tom Erez, and Martin Riedmiller. Data-efficient deep reinforcement learning for dexterous manipulation. arXiv preprint arXiv:1704.03073, 2017.
- [33] Antonin Raffin, Ashley Hill, Maximilian Ernestus, Adam Gleave, Anssi Kanervisto, and Noah Dormann. Stable baselines3, 2019.
- [34] Aravind Rajeswaran, Vikash Kumar, Abhishek Gupta, Giulia Vezzani, John Schulman, Emanuel Todorov, and Sergey Levine. Learning complex dexterous manipulation with deep reinforcement learning and demonstrations. arXiv preprint arXiv:1709.10087, 2017.
- [35] Nathan Ratliff, Matt Zucker, J Andrew Bagnell, and Siddhartha Srinivasa. Chomp: Gradient optimization techniques for efficient motion planning. In 2009 IEEE International Conference on Robotics and Automation, pages 489–494. IEEE, 2009.
- [36] Open Robotics. Gazebo simulator, 2002. URL https:

//staging.gazebosim.org/.

- [37] Richard Scheines. An introduction to causal inference. Carnegie Mellon University, 1997.
- [38] John Schulman, Philipp Moritz, Sergey Levine, Michael Jordan, and Pieter Abbeel. High-dimensional continuous control using generalized advantage estimation. arXiv preprint arXiv:1506.02438, 2015.
- [39] John Schulman, Filip Wolski, Prafulla Dhariwal, Alec Radford, and Oleg Klimov. Proximal policy optimization algorithms. arXiv preprint arXiv:1707.06347, 2017.
- [40] Luis Sentis and Oussama Khatib. A whole-body control framework for humanoids operating in human environments. In *ICRA*, pages 2641–2648, 2006.
- [41] Homayoun Seraji. A unified approach to motion control of mobile manipulators. *The International Journal of Robotics Research*, 17(2):107–118, 1998.
- [42] Bruno Siciliano, Oussama Khatib, and Torsten Kröger. Springer handbook of robotics. Springer, 2008.
- [43] Thomas Spooner, Nelson Vadori, and Sumitra Ganesh. Factored policy gradients: Leveraging structure for efficient learning in momdps. Advances in Neural Information Processing Systems, 34:5481–5493, 2021.
- [44] Mike Stilman. Global manipulation planning in robot joint space with task constraints. *IEEE Transactions on Robotics*, 26(3):576–584, 2010.
- [45] Mike Stilman, Jan-Ullrich Schamburek, James Kuffner, and Tamim Asfour. Manipulation planning among movable obstacles. In *Proceedings 2007 IEEE international conference on robotics and automation*, pages 3327– 3332. IEEE, 2007.
- [46] Richard S Sutton and Andrew G Barto. *Reinforcement learning: An introduction*. MIT press, 2018.
- [47] Lei Tai, Giuseppe Paolo, and Ming Liu. Virtual-toreal deep reinforcement learning: Continuous control of mobile robots for mapless navigation. In 2017 IEEE/RSJ International Conference on Intelligent Robots and Systems (IROS), pages 31–36. IEEE, 2017.
- [48] Jin Tian and Judea Pearl. Causal discovery from changes. *arXiv preprint arXiv:1301.2312*, 2013.
- [49] George Tucker, Surya Bhupatiraju, Shixiang Gu, Richard Turner, Zoubin Ghahramani, and Sergey Levine. The mirage of action-dependent baselines in reinforcement learning. In *International conference on machine learning*, pages 5015–5024. PMLR, 2018.
- [50] Jur Van Den Berg, Pieter Abbeel, and Ken Goldberg. Lqg-mp: Optimized path planning for robots with motion uncertainty and imperfect state information. *The International Journal of Robotics Research*, 30(7):895–913, 2011.
- [51] Eduard Vidal, Mark Moll, Narcís Palomeras, Juan David Hernández, Marc Carreras, and Lydia E Kavraki. Online multilayered motion planning with dynamic constraints for autonomous underwater vehicles. In 2019 International Conference on Robotics and Automation (ICRA), pages 8936–8942. IEEE, 2019.
- [52] Cong Wang, Qifeng Zhang, Qiyan Tian, Shuo Li, Xi-

aohui Wang, David Lane, Yvan Petillot, and Sen Wang. Learning mobile manipulation through deep reinforcement learning. *Sensors*, 20(3):939, 2020.

- [53] Zizhao Wang, Xuesu Xiao, Zifan Xu, Yuke Zhu, and Peter Stone. Causal dynamics learning for task-independent state abstraction. *ICML*, 2022.
- [54] Erik Wijmans, Abhishek Kadian, Ari Morcos, Stefan Lee, Irfan Essa, Devi Parikh, Manolis Savva, and Dhruv Batra. Dd-ppo: Learning near-perfect pointgoal navigators from 2.5 billion frames. arXiv preprint arXiv:1911.00357, 2019.
- [55] Ronald J Williams. Simple statistical gradient-following algorithms for connectionist reinforcement learning. *Reinforcement learning*, pages 5–32, 1992.
- [56] Jason Wolfe, Bhaskara Marthi, and Stuart Russell. Combined task and motion planning for mobile manipulation. In *Twentieth international conference on automated planning and scheduling (ICAPS)*, 2010.
- [57] Cathy Wu, Aravind Rajeswaran, Yan Duan, Vikash Kumar, Alexandre M Bayen, Sham Kakade, Igor Mordatch, and Pieter Abbeel. Variance reduction for policy gradient with action-dependent factorized baselines. In *International Conference on Learning Representations*, 2018.
- [58] Fei Xia, Chengshu Li, Roberto Martín-Martín, Or Litany, Alexander Toshev, and Silvio Savarese. Relmogen: Integrating motion generation in reinforcement learning for mobile manipulation. In 2021 International Conference on Robotics and Automation (ICRA), 2021.
- [59] Takashi Yamamoto, Koji Terada, Akiyoshi Ochiai, Fuminori Saito, Yoshiaki Asahara, and Kazuto Murase. Development of human support robot as the research platform of a domestic mobile manipulator. *ROBOMECH journal*, 6(1):1–15, 2019.
- [60] Yoshio Yamamoto and Xiaoping Yun. Coordinating locomotion and manipulation of a mobile manipulator. In [1992] Proceedings of the 31st IEEE Conference on Decision and Control, pages 2643–2648. IEEE, 1992.
- [61] Haochong Zhang, Rongyun Cao, Shlomo Zilberstein, Feng Wu, and Xiaoping Chen. Toward effective soft robot control via reinforcement learning. In *Intelligent Robotics and Applications: 10th International Conference, ICIRA 2017, Wuhan, China, August 16–18, 2017, Proceedings, Part I 10*, pages 173–184. Springer, 2017.
- [62] Kai Zhu and Tao Zhang. Deep reinforcement learning based mobile robot navigation: A review. *Tsinghua Science and Technology*, 26(5):674–691, 2021.
- [63] Yuke Zhu, Roozbeh Mottaghi, Eric Kolve, Joseph J Lim, Abhinav Gupta, Li Fei-Fei, and Ali Farhadi. Targetdriven visual navigation in indoor scenes using deep reinforcement learning. In 2017 IEEE international conference on robotics and automation (ICRA), pages 3357–3364. IEEE, 2017.

Appendix

A. Proof of Theorem 3.1 (Causal Sufficiency and Necessity)

As a first step to prove Theorem 3.1, we prove the following lemma, which is a local version of Theorem 3.1:

Lemma A.1: $\forall i, j : a_i^{t:t+k} \to r_j^{\sum t:t+k}$ if and only if $a_i^{t:t+k} \not\sqcup r_j^{\sum t:t+k} | \{s^t, \mathbf{a}^{t:t+k} \setminus a_i^{t:t+k}\}$

First, we consider the forward direction and prove that that:

$$a_i^{t:t+k} \not\perp r_j^{\sum t:t+k} | \{s^t, a^{t:t+k} \setminus a_i^{t:t+k}\} \implies a_i^{t:t+k} \to r_j^{\sum t:t+k}$$

Base on A3 (action independence), $a^{t:t+k}$ have no parent in the causal graph. Therefore, there cannot exist a confounder Q with confounding path at $a_i^{t:t+k} \leftarrow Q \rightarrow r_j^{\sum t:t+k}$.

Next, following A1 (causal Markov assumption) and A2 (causal faithfulness), conditioning on all other potential parents of $r_j^{\sum t:t+k}$ (i.e., $\{s^t, a^{t:t+k} \setminus a_i^{t:t+k}\}$), the conditional dependence at $a_i^{t:t+k} \not\perp r_j^{\sum t:t+k} |\{s^t, a^{t:t+k} \land a_i^{t:t+k}\}$ must result from the existence of the edge at $a_i^{t:t+k} \rightarrow r_j^{\sum t:t+k}$.

Next, we prove the converse, i.e.,

$$a_i^{t:t+k} \to r_j^{\sum t:t+k} \implies a_i^{t:t+k} \not\perp r_j^{\sum t:t+k} | \{s^t, a^{t:t+k} \backslash a_i^{t:t+k} \}$$

Notice that this directly follows from the causal faithfulness assumption. This completes the proof for Lemma A.1.

Finally, assuming A4, we have $a_i \to r_j$ if and only if $a_i^{t:t+k} \to r_j^{\sum t:t+k}$ for some t. This means that $a_i \to r_j$, $a_i^{t:t+k} \to r_j^{\sum t:t+k}$, and $a_i^{t:t+k} \not \perp r_j^{\sum t:t+k} | \{s^t, \mathbf{a}^{t:t+k} \setminus a_i^{t:t+k} \}$ are materially equivalent. This completes the proof.

B. Proof Sketch of Theorem 3.2 (Causal Policy Gradient)

First, we summarize the Factored Policy Gradient (FPG) proposition derived in Spooner et al. [43]:

Proposition A.2: Take a Σ -factored policy $\pi_{\theta}(\mathbf{a}|s)$, a causal matrix for the Σ -factored action space K_{Σ} , and $|\theta| \times |\Sigma|$ matrix of scores $S(s, \mathbf{a})$. Then, for target vector $\Psi(s, \mathbf{a})$ and multipliers λ , the FPG estimator $g^F(s, \mathbf{a}) = S(s, \mathbf{a})K_{\Sigma}\lambda \circ \Psi(s, \mathbf{a})$ is an unbiased estimator of the true policy gradient.

We refer the reader to Spooner et al. [43] for detailed proof and terminology definition of this proposition.

Now, we set the policy factorization Σ to be per-actiondimension factorization, which turn $S(s, \mathbf{a})$ to $\nabla_{\theta} \log \pi_{\theta}(\mathbf{a}|s)$ and K_{Σ} to B_{true} . Next, we use advantage $\hat{\mathbb{A}}^{\pi}(s, \mathbf{a})$ in place of the target vector $\Psi(s, \mathbf{a})$, and set multipliers λ (which represents the weight of each reward term) to be **1**, to obtain the modified FPG estimator $g_{mod}^F(s, \mathbf{a}) = \nabla_{\theta} \log \pi_{\theta}(\mathbf{a}|s) \cdot B_{\text{true}} \cdot \hat{\mathbb{A}}^{\pi}(s, \mathbf{a})$

The derivation above indicates that Eq. 3 used in Causal MoMa is a special case of the Factored Policy Gradient, and thus it follows that our Eq. 3 is an unbiased estimator of the true policy gradient. ■

C. Minigrid Experimental Details

Reward Function: The reward function in the Minigrid domain is defined by

$$R_{\text{minigrid}} = R_{\text{up/down}} + R_{\text{left/right}} + R_{\text{org}} + R_{\text{green}} + R_{\text{blue}}$$
(6)

• $R_{up/down}$ and $R_{left/right}$ rewards with +1 every time the agent moves closer to the goal in the vertical/horizontal direction, and with -1 if it moves further away.

• R_{org} penalizes with -5 every time the agent steps onto an orange tile.

• R_{green} and R_{blue} penalizes with -5 every time the agent steps out from a green/blue tile with waves without executing the correct arm1 or arm2 action, where the correct arm1/arm2 action is defined by the number of empty tiles (black) around the tile location.

Observations: The observations in the Minigrid domain are 6×6 images. These images have two channels: one channel that indicates the agent's location, and another channel for the layout of the grid, where each pixel corresponds to a tile and can take five different integer values indicating the five different types of tiles: blue tile with waves, green tile with waves, orange tile with waves, goal (green, no waves), empty (black).

Causal Matrices in Minigrid: Given the reward explained above, we can derive the *ground truth* causal dependency between action space dimensions and reward terms:

$$B_{\rm minigrid}^{\rm gt} = \begin{pmatrix} a_{\rm up/down} & R_{\rm left/right} & R_{\rm org} & R_{\rm green} & R_{\rm blue} \\ a_{\rm up/down} & \begin{pmatrix} 1 & 0 & 1 & 0 & 0 \\ 0 & 1 & 1 & 0 & 0 \\ 0 & 0 & 0 & 1 & 0 \\ 0 & 0 & 0 & 0 & 1 \\ 0 & 0 & 0 & 0 & 1 \end{pmatrix}$$

where the decomposed locomotion reward $(R_{up/down}\&R_{left/right})$ are causally related to the respective locomotion action $(a_{up/down}\&a_{left/right})$, the locomotion penalty (R_{org}) are related to both of the locomotion actions, and the manipulator rewards $(R_{green}\&R_{blue})$ are only causally related to the respective manipulation action $(a_{arm1}\&a_{arm2})$.

The learned causal matrix, $B_{\text{minigrid}}^{\text{cmi}}$, using k = 1 presents the following form:

which corresponds exactly to the ground truth causal matrix.

In Minigrid, for our experiments with predefined arm-base separation, we group together the locomotion actions and the manipulation actions and map them manually in the most optimal manner to the different reward terms. This leads to the following causal matrix as best association between groups of action dimensions and reward terms:

			$R_{ m up/down}$	$R_{ m left/right}$	$R_{\rm org}$	R_{green}	$R_{\rm blue}$	
$B_{ m minigrid}^{ m arm-base} =$	$a_{\rm up/down}$	(1	1	1	0	0	١
	$a_{\text{left/right}}$		1	1	1	0	0	
	$a_{ m arm1}$		0	0	0	1	1	
	$a_{ m arm2}$		0	0	0	1	1 ,	/

This matrix is an over-specification of the causal dependency: all action dimensions that are causally related to each reward term are correctly indicated (no false-negatives) but there are some action dimensions that are additionally indicated and should not (some false-positives). In these conditions, the second step of Causal MoMa, training the policy with causal policy gradient, can still leverage some of the benefits of the factorization but suffers from additional variance in the gradient estimation compared to the learned causal matrix, leading to the slightly worse performance observed in our experiments (Fig. 3, right).

Hyperparameters: The hyperparameters for the Minigrid experiments are included in the table below:

Causal Discovery Parameters						
CMI threshold	0.02					
k (time interval)	1					
Learning rate	1e-4					
Batch size	64					
Gradient clipping norm	20					
PPO Parameters	,					
Learning rate	1e-3					
GAE λ	0.95					
Discount factor γ	0.99					
target-KL	None					
PPO clip range	0.2					
Advantage Normalization	False					

For all PPO hyperparameters that are not specified in the table, we use the default value in stable baselines3 [33].

D. iGibson Experiments Details

Reward Function: For each timestep, t, we denote the 3D position of the robot end-effector as pos_{eef}^t , the orientation of the robot end-effector with respect to base link as ori_{eef}^t , the 3D position of the goal as pos_{goal} , and the target local orientation of the end-effector as ori_{goal}^t . We use s^t to denote the state vector that encompasses all the variables above. We use d to denote distance, which is the L2 distance for positions and the arc distance for orientations.

The reward function for iGibson is defined by

$$R_{\text{iGibson}} = R_{\text{reach}} + R_{\text{eef ori}} + R_{\text{eef height}} + R_{\text{base col}} + R_{\text{arm col}} + R_{\text{self col}} + R_{\text{head ori}} + R_{\text{gripper}}$$
(7)

• $R_{\text{reach}} = R_{\text{reach}}^{\text{pot}} + R_{\text{reach}}^{\text{point}}$, where:

$$R_{\text{reach}}^{\text{point}}(s^{t}) = \begin{cases} 20, & \text{if } d(\text{pos}_{\text{goal}}, \text{pos}_{\text{eef}}^{t}) \le 0.1 \\ 0, & \text{otherwise} \end{cases}$$
(8)
$$R_{\text{reach}}^{\text{pot}}(s^{t}) = d(\text{pos}_{\text{soal}}, \text{pos}_{\text{eef}}^{t-1}) - d(\text{pos}_{\text{soal}}, \text{pos}_{\text{eef}}^{t}) \end{cases}$$

• $R_{\text{eef ori}}(s^t) = -d(\text{ori}_{\text{goal}}^t, \text{ori}_{\text{eef}}^t) * 0.25$ penalizes deviating from a desired height.

• $R_{\text{eef height}}(s^t) = -d(\text{pos}_{\text{goal}}.z, \text{pos}_{\text{eef}}^t.z) * 0.25$ penalizes deviating from a desired orientation. During training, we use this reward combined with an orientation goal that is uniformly sampled and kept constant during each episode. In

our real robot experiments, we demonstrate the generalization capabilities of the robot to change orientation by setting two different values depending on the distance between the end-effector and the position goal, pos_{goal} , one value when the distance is larger than 1 m and a different one for closer distances. This emulates real-world tasks such as pouring a substance into a container placed at the final position, as illustrated in Fig. 1.

• $R_{\text{base col}}$, $R_{\text{arm col}}$, and $R_{\text{self col}}$ all incur a penalty of -1 if a corresponding collision happens at a given time step.

• $R_{\text{head ori}}$ gives a reward of 0.2 at every time step if the goal is within the field of view of the camera, and -0.2 otherwise.

• R_{gripper} requires that the robot close the gripper when $d(\text{pos}_{\text{goal}}, \text{pos}_{\text{eef}}^t) \leq 1$, and open otherwise. If not, a cost of -0.2 will be incurred at each timestep.

Task specification: At the start of each episode, we randomly sample a 3D goal location, a robot starting location, and a target local end-effector orientation. Every time the robot reaches a goal, a new goal is automatically generated. Therefore, the robot is trying to reach as many goals as possible within an episode. The length of each episode is set to be 500.

Observations: Both Fetch and HSR agents are provided an observation composed of a LiDAR reading, proprioceptive information, and a task observation vector. The LiDAR reading of Fetch and HSR are both down-sampled to an angular resolution of 1°, resulting in 220-dimensional and 270-dimensional readings respectively. The proprioceptive information for both the Fetch and the HSR consists of the robot's base velocity, the end-effector's current local position, the end-effector's current local orientation, joint positions, and the current timestep. The task observation vector for both the Fetch and the HSR consists of the robot's relative distance to the goal, and the endeffector's goal orientation. All orientations are represented as quaternions.

Action Space: We used different action spaces for the HSR and Fetch robot. For Fetch, we use Cartesian space control for the arm, resulting in an 11-dimensional action space consisting of 2D locomotion actions for linear and angular velocity with the non-omnidirectional base $(a_{\text{forward}}, a_{\text{turn}})$, 2D head actions (a_{pan}, a_{tilt}) , 3D arm position actions $(a_{arm.x}, a_{arm.y}, a_{arm.z})$, 3D arm orientation actions $(a_{\text{arm.rx}}, a_{\text{arm.ry}}, a_{\text{arm.rz}})$, and 1D gripper action (a_{grip}) . The arm Cartesian space actions are delta motion with respect to the current end-effector pose, they are defined with respect to the base link of the robot and converted to joint-level actions using an inverse-kinematics solver. For HSR, we directly operate in joint space. The action space is also 11-dimensional, consisting of 3D locomotion actions for linear and angular velocity with the omnidirectional base $(a_{\text{forward}}, a_{\text{side}}, a_{\text{turn}})$, 2D head actions $(a_{\text{pan}}, a_{\text{tilt}})$, 5D manipulation joint actions (aarm.lift, aarm.flex, aarm.roll, awrist.flex, awrist.roll), and 1D gripper action (a_{grip}) . Joint space actions are deltas with respect to the current joint configuration.

Causal Matrices in iGibson: For the Fetch robot, the causal matrices discovered by Causal MoMa are presented in Fig. 9. The HSR causal matrices discovered by Causal MoMa are

presented in Fig. 10. In these experiments, we are not able to define ground truth causal matrices but from a reasoned comparison between the learned matrices and the reward terms (and from the benefits observed by using them through causal policy gradient in Fig. 4) we conclude they are close to the underlying causal dependency.

We also include in Fig. 10 and Fig. 9 the result of using a classical separation into base action dimensions and arm action dimensions and associating each group to the most related reward terms. In our experiments, this classical hardcoded factorization failed to train successful policies. We believe this is the case because they do not reflect all action dimensions that should be causally related to each reward term (some false negatives), making it impossible to learn to correct those actions through reinforcement.

Hyperparameters: We use the same hyperparameters for the experiments with Fetch and HSR robots indicating some versatility of our solution (no need to fine tuning per robot). The parameters are summarized in the table below:

Causal Discovery Parameters						
CMI threshold	0.02					
k (time interval)	1					
Learning rate	1e-4					
Batch size	64					
Gradient clipping norm	20					
PPO Parameters						
Learning rate	5e-5					
GAE λ	0.95					
Discount factor γ	0.99					
target-KL	0.15					
PPO clip range	0.2					
Advantage Normalization	True					

Causal Discovery Parameters

For all PPO hyperparameters that are not specified in the table, we use the default value in stable baselines3 [33].

E. Network Architectures

We denote convolution layers as C(n, k, s), with n being the number of kernels, k being the kernel size, and s being the stride; fully connected layer as F(n), with n being the output size; max pooling layer as M(n), with n being the pooling size; Flattening as L.

State Feature Extractor Networks: For both policy learning and causal discovery, states are pre-processed by a state feature extractor network to obtain state features vector. Notice that the state feature extractor network for policy learning and causal discovery share the same architecture but not the same weight. The state feature extractor network is shown below, with all C and F followed by a ReLU activation function except for the output layer:

• Minigrid: C(16, 2, 1) - M(2) - C(32, 2, 1) - C(64, 2, 1) - L• iGibson: the LiDAR scan is passed through C(32, 8, 4) - C(64, 4, 2) - C(64, 3, 1) - L; the task observation vector is passed through R(128). The two resulting vectors are then concatenated.

Causal Discovery Networks: iGibson and Minigrid share the same causal discovery network architecture, with all F followed by a ReLU activation function except for the output layer:

- Feature Mapping f(): F(128) F(128)
- Prediction Network g() : F(128) F(128) F(1)

Policy Learning Networks: All F in policy learning are followed by a Tanh activation function except for the output layer:

- Minigrid policy network: F(64) F(4)
- Minigrid value network: F(64) F(5)
- iGibson policy network: F(64) F(64) F(11)
- iGibson value network: F(64) F(64) F(8)

F. Causal MoMa in Spare Reward Settings

While the goal of Causal MoMa is not to handle sparse rewards, we empirically evaluated the success and failure cases of our method in sparse reward settings. We perform this experiment in a new Minigrid domain, where the state and action spaces are the same as in Appendix C, but the agent is only rewarded at the end of the episode for reaching the goal while performing a specific arm action.

We consider two settings: 1) The agent has to perform the correct arm action at the last timestep (immediate sparse reward). 2) The agent has to perform the correct arm action at the first timestep but receives the reward at the end (delayed sparse reward). With the causal detection interval k = 1, our method infers the correct causal relations in setting 1), but misses the causal relation between the arm action and the reward in setting 2). As a result, the learned policy is optimal in setting 1) but suboptimal in setting 2). We then tested with k = 5 and found that our method was able to identify the causal relationships and train correctly in both settings.

To summarize, even with sparse reward and k = 1, Causal MoMa can still identify the correct causal relationships between action and sparse reward if the reward is "immediate" (i.e., only depends on the last step). When the reward is not only sparse but also delayed, Causal MoMa with k = 1 can no longer find the true causal connections, but a larger k (k = 5in this case) allows it to identify causal connections across longer time horizons and recover the true causal correlations.

G. Evaluation in Gazebo Simulation

We perform empirical evaluations of Causal MoMa against reactive controller by zero-shot transferring the learned policy into a Gazebo environment. A top-down view of our test environment is shown in Fig. 7 Results are presented in Table II.

We first compare against SLQ-MPC [29], a state-of-the-art model predictive control (MPC) strategy for reactive wholebody mobile manipulation. Our implementation of SLQ-MPC is based on the OCS2 toolbox. We observe that a typical failure mode for SLQ is colliding with dynamic obstacles because of the lack of a mechanism to map observations to the internal model. This demonstrates that SLQ (and other similar reactive methods) rely on an explicit model of the environment to

TABLE II: HSR Gazebo experiments on a set of tasks. Each entry in the table represents the success rate, averaged over 20 trials. A trial is considered successful if the robot can get to within d = 0.15m of the target without collisions. Our method is able to zero-shot transfer to the gazebo simulator and achieve better performance compared to SLQ-MPC and the baseline RL algorithms.

		Dynamic Goal		
	No Obstacle	Static Obstacles	Dynamic Obstacles	Static Obstacles
Causal MoMa (ours)	20/20	20/20	19/20	20/20
SLQ-MPC [29]	20/20	17/20	3/20	9/20
Vanilla PPO [39]	17/20	14/20	14/20	13/20
FPPO arm-base [8]	16/20	15/20	14/20	15/20



Fig. 7: A top-down view of the Gazebo environment that we use to test against SLQ-MPC [29].

be accurate, and can often suffer when such a model is not available or inaccurate, creating additional needs for ad-hoc perceptual solutions. In addition, we found that it is nontrivial to trade-off different objectives with SLQ (e.g., obstacle avoidance, target reaching, camera angle), which results in behaviors such as converging to a local optimum behind obstacles or losing track of dynamic goals. By contrast, Causal MoMa does not require building and maintaining a geometric world model and can directly map sensor signals to actions. Incorporating additional objectives into our policy is as simple as adding an extra reward term, making it easy to implement and customize.

We also compare against the baseline learning algorithms (Vanilla PPO and FPPO arm-base) and find that our method can achieve a higher success rate in the Gazebo simulator, which corresponds to the higher reward and success rate in iGibson reflected in Fig. 4.

H. End-effector Orientation

Fig. 8 depicts the time evolution of the orientation error between the end-effector and the goal in one of our real-world

experiments. In these experiments, we alternate dynamically between two goals for the orientation of the robot's hand, one orientation when the distance of the hand to the position goal is over 1 m and a different one when it gets closer. The policy learned with Causal MoMa and transferred zeroshot to the real world maintains a low error in orientation and quickly achieves the new goal when it changes (vertical line in Fig. 8), even when the scene and this dynamically changing goals are conditions never seen during training. This dynamically changing orientation resembles semantically meaningful tasks in household domains such as carrying and pouring a substance into a bowl, as illustrated in Fig. 1 and shown in our supplementary video. Compared to the planningbased solution based on CBiRRT2, our solution keeps a mean orientation error of $0.094 \,\mathrm{rad}$ ($\sigma = 0.13 \,\mathrm{rad}$) while the baseline's mean error increases to 0.73 rad ($\sigma = 0.23 \text{ rad}$).

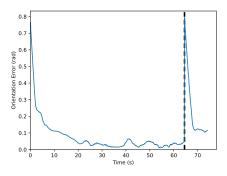


Fig. 8: Orientation error over time for one of the real-world experiments with HSR. The robot is tasked with pouring a substance onto a bowl (see task in the supplementary video). Vertical dotted line: the goal orientation changes when the robot approaches the position goal but the policy trained with Causal MoMa can quickly adjust to the new goal and reduce the error, which leads to a successful pouring execution of the substance (beads) into the bowl.

		$R_{\rm reach}$	$R_{ m eef~ori}$	$R_{\rm eef\ height}$	$R_{\mathrm{base \ col}}$	$R_{ m arm\ col}$	$R_{\rm self\ col}$	$R_{ m head~ori}$	$R_{\rm gripper}$
	$a_{\rm forward}$	1	0	0	1	1	0	1	0
	$a_{ m turn}$	1	0	0	1	1	0	0	0
	a_{pan}	0	0	0	0	0	0	1	0
	$a_{ m tilt}$	0	0	0	0	0	0	1	0
	$a_{ m arm.x}$	1	0	0	0	1	1	0	0
$B_{\text{Fetch}}^{\text{cmi}} =$	$a_{ m arm.y}$	1	0	0	0	1	1	0	0
	$a_{ m arm.z}$	1	0	1	0	0	1	0	0
	$a_{ m arm.rx}$	0	1	0	0	0	1	0	0
	$a_{ m arm.ry}$	0	1	0	0	0	1	0	0
	$a_{ m arm.rz}$	0	1	0	0	0	1	0	0
	$a_{\rm grip}$	0	0	0	0	0	0	0	1 /
		R_{reach}	$R_{ m eef~ori}$	$R_{ m eef\ height}$	$R_{\mathrm{base \ col}}$	$R_{ m arm\ col}$	$R_{ m self\ col}$	$R_{ m head~ori}$	$R_{ m gripper}$
	$a_{\rm forward}$	/ 1	0	0	1	1	0	1	0)
		$\begin{pmatrix} 1\\ 1 \end{pmatrix}$			1 1				
	$a_{ m forward}$ $a_{ m turn}$ $a_{ m pan}$	1	0	0		1	0	1	$\left(\begin{array}{c} 0 \end{array} \right)$
	$a_{ m turn}$	1	$\begin{array}{c} 0 \\ 0 \end{array}$	0 0	1	1 1	$\begin{array}{c} 0 \\ 0 \end{array}$	1 1	$\begin{pmatrix} 0 \\ 0 \end{pmatrix}$
	$a_{ m turn}$ $a_{ m pan}$	1 1	0 0 0	0 0 0	1 1	1 1 1	0 0 0	1 1 1	$\begin{pmatrix} 0 \\ 0 \\ 0 \end{pmatrix}$
$B_{ m Fetch}^{ m arm-base} =$	$a_{ m turn}$ $a_{ m pan}$ $a_{ m tilt}$	1 1 1	0 0 0 0	0 0 0 0	1 1 1	1 1 1 1	0 0 0 0	1 1 1 1	
$B_{ m Fetch}^{ m arm-base} =$	$a_{ m turm}$ $a_{ m pan}$ $a_{ m tilt}$ $a_{ m arm.x}$	1 1 1 1	$egin{array}{c} 0 \\ 0 \\ 0 \\ 0 \\ 1 \end{array}$	0 0 0 0	1 1 1 0	1 1 1 1	$egin{array}{c} 0 \\ 0 \\ 0 \\ 0 \\ 1 \end{array}$	1 1 1 1 0	$ \begin{array}{c} 0 \\ 0 \\ 0 \\ 0 \\ 1 \end{array} $
$B_{ m Fetch}^{ m arm-base} =$	a_{turn} a_{pan} a_{tilt} $a_{arm.x}$ = $a_{arm.y}$	1 1 1 1 1 1	$egin{array}{c} 0 \\ 0 \\ 0 \\ 0 \\ 1 \\ 1 \end{array}$	0 0 0 0	$ \begin{array}{c} 1 \\ 1 \\ 0 \\ 0 \\ 0 \\ 0 \end{array} $	1 1 1 1	$egin{array}{c} 0 \\ 0 \\ 0 \\ 0 \\ 1 \\ 1 \end{array}$	$ \begin{array}{c} 1 \\ 1 \\ 1 \\ 1 \\ 0 \\ 0 \\ 0 \\ 2 \end{array} $	$ \begin{array}{c} 0 \\ 0 \\ 0 \\ 1 \\ 1 \end{array} $
$B_{ m Fetch}^{ m arm-base} =$	a_{turn} a_{pan} a_{tilt} $a_{arm.x}$ $a_{arm.y}$ $a_{arm.z}$	1 1 1 1 1 1 1 1	$egin{array}{c} 0 \\ 0 \\ 0 \\ 1 \\ 1 \\ 1 \end{array}$	0 0 0 0	$ \begin{array}{c} 1 \\ 1 \\ 0 \\ 0 \\ 0 \\ 0 \end{array} $	1 1 1 1	$egin{array}{c} 0 \\ 0 \\ 0 \\ 1 \\ 1 \\ 1 \end{array}$	$ \begin{array}{c} 1 \\ 1 \\ 1 \\ 0 \\ 0 \\ 0 \\ 0 \end{array} $	$ \begin{array}{c} 0 \\ 0 \\ 0 \\ 1 \\ 1 \\ 1 \end{array} $
$B_{ m Fetch}^{ m arm-base} =$	a_{turn} a_{pan} a_{tilt} $a_{arm.x}$ $a_{arm.y}$ $a_{arm.z}$ $a_{arm.rx}$	1 1 1 1 1 1 1 1 1	$egin{array}{c} 0 \\ 0 \\ 0 \\ 1 \\ 1 \\ 1 \\ 1 \\ 1 \end{array}$	0 0 0 0	$ \begin{array}{c} 1 \\ 1 \\ 0 \\ $	1 1 1 1 1 1 1 1	$egin{array}{c} 0 \\ 0 \\ 0 \\ 1 \\ 1 \\ 1 \\ 1 \\ 1 \end{array}$	$ 1 \\ 1 \\ 1 \\ 0 \\ $	$ \begin{array}{c} 0 \\ 0 \\ 0 \\ 1 \\ 1 \\ 1 \\ 1 \end{array} $

Fig. 9: Causal matrices for the Fetch Robot

		R_{reach}	$R_{ m eef~ori}$	$R_{\rm eef\ height}$	$R_{\mathrm{base \ col}}$	$R_{ m arm\ col}$	$R_{\rm self\ col}$	$R_{ m head~ori}$	$R_{\rm gripper}$	
	$a_{ m forward}$	(1	0	0	1	1	0	0	0)	١
	$a_{ m side}$	1	0	0	1	1	0	0	0	
	$a_{ m turn}$	1	0	0	0	1	0	1	0	
	$a_{\rm pan}$	0	0	0	0	0	0	1	0	
	$a_{ m tilt}$	0	0	0	0	0	0	1	0	
$B_{\rm HSR}^{\rm cmi} =$	$a_{ m arm.lift}$	1	0	1	0	1	1	1	0	
	$a_{\rm arm.flex}$	1	1	1	0	1	1	0	0	
	$a_{ m arm.roll}$	0	1	0	0	0	1	0	0	
	$a_{ m wrist.flex}$	0	1	0	0	0	1	0	0	
	$a_{ m wrist.roll}$	0	1	0	0	0	1	0	0	
	$a_{ m grip}$	0	0	0	0	0	0	0	1 /	
		R_{reach}	$R_{ m eef~ori}$	$R_{\rm eef\ height}$	$R_{\mathrm{base \ col}}$	$R_{ m arm\ col}$	$R_{\rm self\ col}$	$R_{ m head \ ori}$	$R_{\rm gripper}$	
	$a_{ m forward}$	(1	0	0	1	1	0	1	0	
	$a_{\rm side}$	1	0	0	1	1	0	1	0	
	a_{turn}	1	0	0	1	1	0	1	0	
	a_{pan}	1	0	0	1	1	0	1	0	
$B_{\rm HSR}^{\rm arm-base} =$	$a_{ m tilt}$	1	0	0	1	1	0	1	0	
	$a_{ m arm.lift}$	1	1	1	0	1	1	1	1	
	$a_{\rm arm.flex}$	1	1	1	0	1	1	1	1	
	$a_{ m arm.roll}$	1	1	1	0	1	1	1	1	
	$a_{ m wrist.flex}$	1	1	1	0	1	1	1	1	
	$a_{ m wrist.roll}$	1	1	1	0	1	1	1	1	
	$a_{ m grip}$	$\setminus 1$	1	1	0	1	1	1	1	

Fig. 10: Causal matrices for the HSR Robot